

# **DESCRIPTION**

A premium flush mount access panel cover for a 12"x12" drywall opening. This cover can also be used on a wall or ceiling and yields a 10.25"x10.25" accessible area.

## **APPLICATION**

- Designed for 1/2" and 5/8" thick drywall.
- Suitable for both wall and ceiling installation.
- Screws on to the face of your drywall.
- Once finished seaming over the flange, the product is ready to be primed and painted to your wall colour.
- The inserts comes primed white and ready for your paint colour.

# **FEATURES**

- Magnetic removable triple fibre reinforced cement board cover.
- 24 gauge galvanized satin coat steel frame complete with a beaded edge and adjustable diffuser.
- 4 rare earth magnets (0.250"diametre x 0.060" thick)
- Easy installation, primed and ready to paint.
- . Fire Rated, non-flammable.
- Impact Resistant.
- Moisture and Water Resistant, Mold
- Eco- Friendly Manufacturing and Non-Hazardous.

# **SPECIFICATIONS**

- Over 105 square inches (677.4 square centimeters) of accessible area.
- Overall dimensions are 14.25" x 14.25" x 0.5" (361.9mm x 361.9mm x 12mm). Product weight is 2.68 pounds (1.21
- kilograms)

For a complete list of options visit www.BestAccessDoors.com

# SKU: BA-IG12 REMOVABLE FLUSH **CCESS PANEL COVER**

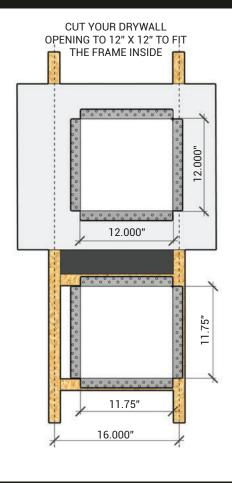
**MAGNETIC** 

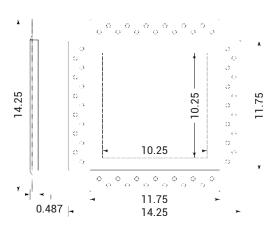
SUBMITTAL/TECHNICAL DATA SHEET



# ■ DIMENSIONS AND APPEARANCE

>> CLICK TO VIEW ADDITIONAL DETAILS AND PRICING <<





### **Material Information:**

Raw Material: Cement, fibres, quartz sand, non- hazardous fillers.

**Density:**  $1.0 < D \le 1.2 \text{ g/cm}3$ 

Asbestos Content: 100% asbestos-free Fire resistance: Non-combustible edge and

adjustable diffuser. Water Absorption: ≤40%


Resistant Bending Strength: ≤10.5 MPa dry

Moisture Movement: 0.25 %

Freeze Thaw: No distortion after 25 repeated cycles of freezing and thawing.

# PROJECT DATA

### **Custom Sizes Available - Fast!**



ACCESS

To view Pricing and Additional Product Info.



TELEPHONE: 1-800-483-0823 FAX: 1-888-828-6021



228 PARK AVE. S. #76520 NEW YORK, NY, 10003



WEBSITE: www.BestAccessDoors.com